# Comparative Analysis of Quality of Life and Oral Hygiene Attitudes of patients using Dental Prostheses during the COVID-19 Pandemic: AnOriginal Study

# Dr. Sony Saraswati<sup>1</sup>, Dr. Jay Kishore<sup>2</sup>, Dr. Smita<sup>3</sup>, Dr Richa Dubey<sup>4</sup>, Dr.Meetu Kumari<sup>5</sup>, Dr.Devleena Bhowmick<sup>6</sup>

<sup>1</sup>Senior Resident, Department of Dentistry, Sri Krishna Medical College & Hospital, Muzaffarpur, Bihar, India; <sup>2</sup>Dentist (Medical Officer),PHC, SahdeiBuzurg, Vaishali, Bihar, India;

<sup>3</sup>Consultant Endodontist, Nalanda, Bihar, India

<sup>4</sup>Assistant Professor & HOD, Department of Dentistry, Netaji Subhash Medical College & Hospital, Bihta,

Bihar, India

<sup>5</sup>PG 1<sup>st</sup> Year, Department of Periodontology &Implantology, Mithila Minority Dental College and Hospital, Darbhanga, Bihar, India

<sup>6</sup>Senior Lecturer, Department of Oral Medicine & Radiology,PDM Dental College & Research Institute, Bahadurgarh, Jhajjar, Haryana, India

#### **Corresponding author**

Dr. Jay Kishore, Dentist (Medical Officer), PHC, SahdeiBuzurg, Vaishali, Bihar, India; E-mail ID: jay13patna@gmail.com

#### **ABSTRACT:**

**Background:** Quality of life related to oral health is affected by several problems of oral cavity as result of natural tooth loss. The life quality of people can be improved by providing the dental prosthesis in patients suffering from missing teeth. The COVID -19 pandemic has started from China since the last phase of 2019. From then till now there is no aspect of human life which has been negatively influenced by this pandemic. Although there has been various research programmes which has been carried out to assess the influence of COVID 19 pandemic over different types of patients but there are very few studies which has been conducted to analyse the condition of patients having dental prosthesis in this pandemic.

Aim: To carry out comparative analysis of quality of life and oral hygiene attitudes of patients using dental prostheses during the COVID-19 pandemic

**Materials and Methods**: The study comprised 129 people who were randomly chosen from among those who had been seen in the same clinic before the COVID-19 epidemic. Complete dentures, implant-retained removable dentures, tooth-supported fixed partial dentures, and implant-supported fixed partial dentures were separated into four groups based on the type of prosthesis they wore. Telephone interviews with study participants were used to administer the Oral Health Impact Profile (OHIP-14) questionnaire, which included questions on their concerns and actions taken related prosthesis hygiene during the pandemic.

**Results**: The maintenance of hygiene of the prosthetic devices and frequency of cleaning of the dentures was more during this pandemic. The incidence of functional limitation was more during pandemic and it was greatest in patients using implant retained removable dentures. It was also observed that patients were benefitted from the knowledge they gained from authentic literature sources in concern with adequate cleaning of prosthodontic appliances.

**Conclusion**: It was concluded from the current study that the maintainence of hygiene of the prosthetic devices and frequency of cleaning of the dentures was more during this pandemic. The incidence of functional limitation was more during pandemic and it was greatest in patients using implant retained removable dentures **Keywords**: COVID-19, Quality of life, Prosthetics.

#### **INTRODUCTION**

Quality of life related to oral health is affected by the frequent problems of oral cavity like loss of esthethics, loss of speech, loss of mastication as result of natural tooth loss. The life quality of people can be improved by providing the dental prosthesis in patients suffering from missing teeth.<sup>1,2</sup> This is achieved by restoration of functions of oral cavity and overall esthetics of the individual. In order to meet the requirements of different types of edentulous patients there are various prosthodontic treatment options. These treatment options are meant for difference in the patients expectations and number of lost teeth. These treatment options are tooth supported fixed partial dentures, implant supported fixed partial dentures, tooth supported RPDs, complete dentures and implant supports complete dentures.<sup>3,4</sup>

A new index has been introduced to inquire about the prognosis of prosthodontic treatment modalities. This index is termed as OHIP-14 index ( Oral Health Impact Profile-14). This index is the most accepted index for

ISSN:0975-3583,0976-2833 VOL11,ISSUE 04, 2020

analysing the quality of life affected by prosthodontic appliances. This is because its reliable in nature and it has been translated in several languages.<sup>5.6</sup> This index is the most accepted parameter for analysing the impact of several variety of prosthodontic appliances including the prosthodontic appliances provided to the patients after treatment of oral and maxillofacial cancer. Although there has been various research programmes which has been carried out to assess the influence of world level problems like pandemic over different types of patients.but there are very few studies which has been conducted to analyse the condition of patients having dental prosthesis in the pandemic.<sup>7,8</sup>

The COVID -19 pandemic has started from China since the last phase of 2019. From then till now there is no aspect of human life which has been negatively influenced by this pandemic. It was found in the beginning in associated with the problems of the upper respiratory tract but later the virus was separated as novel beta coronavirus and it was considered as syndrome (SARS-CoV-2).<sup>9,10</sup> This is severe acute respiratory syndrome coronavirus 2. Since then it has been classified as global pandemic by WHO. The mode of transfer of this virus from one person to another is through respiratory water droplets. It is also believed that one person infected with this virus can infect several new persons.<sup>11,12</sup>

It has been found that this virus can spread rapidly through aerosols and it can remain on surfaces for several days. According to WHO dental professional are at highest risk for contacting this virus because of aerosols being produced in several dental procedures. Hence the association of dentists of USA has recommended the postponement of all dental procedures except emergency dental treatment.<sup>13,14</sup>

As result the patients using denture prosthesis may be not clear about their future dental appointments regarding maintainence of dentures.<sup>15,16</sup> Therefore this study was carried out to analyse the influence of COVID-19 pandemic on patients using several types of prosthodontic appliances with the help of OHIP- 14 index.

#### MATERIAL AND METHODS

The research took place between June 30 and October 30, 2020. Participants were chosen at random from those who had been treated with CDs, FPDs, IRDs, or IFPDs. A total of 129 patients volunteered to participate in the trial, making up the study population. Based on the 1-way ANOVA analysis (f=0.30 at 80 percent power, a=.05), the selected sample size was enough to detect differences between the groups. During the phone calls, the patients were informed about the study's goal.

A structured telephone interview was conducted with their verbal consent, and their audio recordings were kept. The interviews were conducted by two independent dentists who had been educated by the study's researchers in reading the questions and recording the responses of the participants. The interviews were witnessed by an author (K.D.).Data was gathered using a three-part questionnaire. During the COVID-19 pandemic, the questions in the first section were designed to gather information on sociodemographic traits, oral healthcare habits, and the use of oral hygiene products.

The yes/no questions in the second section were aimed to reveal information about potential concerns about prosthesis care. The Turkish version of the OHIP-14 was used in the third section to evaluate the participants' quality of life during the COVID-19 epidemic. Functional limits, physical pain, psychological discomfort, physical disability, psychological disability, social impairment, and handicap are among the seven dimensions of oral health impact explored by the OHIP-14. On a 5-point Likert scale, items are assessed based on how frequently they have an impact (4=very often, 3=fairly often, 2=occasionally, 1=rarely, and 0=never).<sup>31</sup>

The total and individual domain scores for OHIP-14 range between 0-56 and 0-8, with higher scores indicating lower OHRQoL. The descriptive data were presented as frequencies (percentages), means, standard deviations, and medians using a statistical software programme (IBM SPSS Statistics) (25th to 75th percentile). The demographic data and yes/no replies were compared using the Pearson chisquare and Fisher's exact tests.

#### RESULTS

When the patients were asked about the use of cleansing agent like that of sodium hypochloride vinegar for the purpose of cleaning dentures in the COVID -19 pandemic then the results were statistically significant. Patients using implant supported removable partial denture were found to use cleaning agent in maximum numbers.(Graph 1)

Once the patients were inquired about the need to carry out research regarding the maintainence and cleaning of their dentures then it was found that patients using implant supported fixed partial denture were maximum in percentage to carry out this research while patient using tooth supported fixed partial denture were found to be in minimum percentage. The results were statistically significant.( Graph 2)When the patients were inquired about the increase in necessity for cleaning their dentures during the COVID -19 pandemic then it was found that patients using implant supported removable partial denture were found to have maximum increase in necessity for cleaning of their dentures during the pandemic. The results were also statistically significant.(Graph 3)

The demographic data were analysed and it was found that the findings observed in frequency of brushing were statistically significant where it was found that most of the patients using implant supported removable

ISSN:0975-3583,0976-2833 VOL11,ISSUE 04, 2020

partial denture used to brush once a day while most of the patients using implant supported denture were found to brush 2-3 times a day. When the level of education was analysed then also it was found that findings were statistically significant. It was observed that most educated patients were found to use implant supported fixed partial denture in greater numbers. (Table 1)

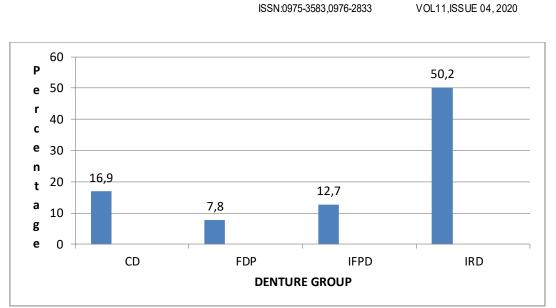
It was found that the maintainence of hygiene of the prosthetic devices and frequency of cleaning of the dentures was more during this pandemic. The incidence of functional limitation was more during pandemic and it was greatest in patients using implant retained removable dentures. It was also observed that patients were benefitted from the knowledge they gained from authentic literature sources in concern with adequate cleaning of prosthodontic appliances.(Table 2)

Variables	Denture Type						
	CD (n=51)	FPD (n=47)	IRD (n=35)	IFPD (n=30)	P value		
Sex							
Women	58.6%	63.9%	65.3%	45.6%	0.72		
Men	63.6%	58.3%	56.9%	76.6%			
Age (years)	71.3 ±22.4	58.9 ±8.1	72.8 ±6.0	63.1 ±8.7	<.001		
Frequency of teeth or denture							
Cleaning							
<once a="" day)<="" td=""><td>31.1%</td><td>6.7%</td><td></td><td></td><td rowspan="3">0.001</td></once>	31.1%	6.7%			0.001		
Once a day	58.6%	58.3%	89.9%	35.2%			
2-3 times a day	43.6%	58.3%	5.3%	86.4%			
Education							
Primary school or less	68.6%	41.7%	48.6%	21.4%	0.001		
Secondary or high school	41.1%	55.5%	61.1%	31.8%			
College or university	23.0%	36.1%	23.6%	71.1%			
university							

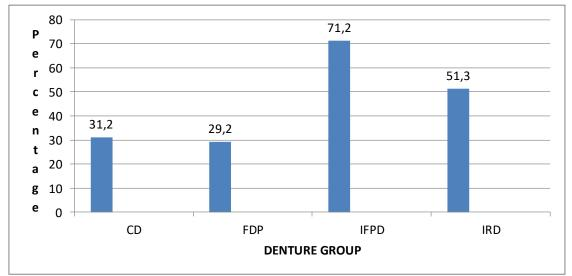
#### Table 1. Demographic data

#### Table 2. Comparison of OHIP-14 ADD scores among denture groups

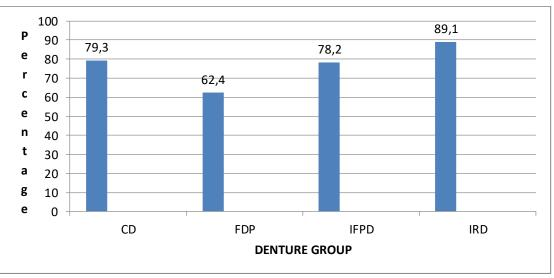
<u>^</u>		Denterne Terr			
		Denture Ty	pe		-
OHIP-14	CD (n=50)	FPD (n=47)	IRD(n=35)	IFPD (n=30)	Р
Domain					
OHIP-14 total	7.84 ±6.59	6.62 ±6.85	7.49 ±4.28	$5.28 \pm 3.80$	.068
score					
	(4-22.4)	(4-9)	(6-21)	(4-7)	
Functional	$0.84 \pm 1.05$	1.01 ±0.95	2.65 ±2.43	0.63 ±0.68	.007
limitation					
	(1-2)	(1-2)	(1-4)	(1-2)	
Physical pain	2.44 ±2.58	2.14 ±2.27	2.69 ±1.06	1.08 ±2.26	0.093
	(1-3)	(1-3)	(2-3)	(1- 2.5)	
Handicap	$0.60 \pm 0.34$	$0.42 \pm 0.73$	$0.32 \pm 0.24$	$0.20 \pm 0.67$	0.026
	(1-2)	(1-2)	(1-1)	(1-1)	



Graph 1: The use of cleansing agent like that of sodium hypochloride vinegar for the purpose of cleaning dentures in the COVID -19 pandemic



Graph 2: The need to carry out research regarding the maintainence and cleaning of their dentures in COVID-19 pandemic.



Graph 3 : The increase in necessity for cleaning their dentures during the COVID -19 pandemic

ISSN:0975-3583,0976-2833

VOL11,ISSUE 04, 2020

#### DISCUSSION

Although there has been various research programmes which has been carried out to assess the influence of COVID-19 pandemic over different types of patients but there are very few studies which has been conducted to analyse the condition of patients having dental prosthesis in the pandemic.<sup>17,18</sup> The COVID -19 pandemic has started from China since the last phase of 2019. From then till now there is no aspect of human life which has been negatively influenced by this pandemic.<sup>19,20</sup>

In this study when the patients were inquired about the need to carry out research regarding the maintainence and cleaning of their dentures then it was found that patients using implant supported fixed partial denture were maximum in percentage to carry out this research while patient using tooth supported fixed partial denture were found to be in minimum percentage. The results were statistically significant. When the patients were inquired about the increase in necessity for cleaning their dentures during the COVID -19 pandemic then it was found that patients using implant supported removable partial denture were found to have maximum increase in necessity for cleaning the pandemic. The results were also statistically significant. The results observed in this study were in accordance with the results of some other studies carried during this pandemic.<sup>21-24</sup>

COVID-19 virus was found in the beginning in association with the problems of the upper respiratory tract but later the virus was separated as novel beta coronavirus and it was considered as syndrome (SARS-CoV-2). This is severe acute respiratory syndrome coronavirus 2. Since then it has been classified as global pandemic by WHO.<sup>25,26</sup> The mode of transfer of this virus from one person to another is through respiratory water droplets. It is also believed that one person infected with this virus can infect several new persons. It has been found that this virus can spread rapidly through aerosols and it can remain on surfaces for several days.<sup>27,28</sup> According to WHO dental professional are at highest risk for contacting this virus because of aerosols being produced in several dental procedures. Hence the association of dentists of USA has recommended the postponement of all dental procedures except emergency dental treatment.<sup>29,30</sup>

It was found in this study that the maintainence of hygiene of the prosthetic devices and frequency of cleaning of the dentures was more during this pandemic. The incidence of functional limitation was more during pandemic and it was greatest in patients using implant retained removable dentures. It was also observed that patients were benefitted from the knowledge they gained from authentic literature sources in concern with adequate cleaning of prosthodontic appliances. When the patients were asked about the use of cleansing agent like that of sodium hypochloride vinegar for the purpose of cleaning dentures in the COVID -19 pandemic then the results were statistically significant. Patients using implant supported removable partial denture were found to use cleaning agent in maximum numbers.

The life quality of people can be improved by providing the dental prosthesis in patients suffering from missing teeth. This is achieved by restoration of functions of oral cavity and overall esthetics of the individual. In order to meet the requirements of different types of edentulous patients there are various prosthodontic treatment options.<sup>31</sup>These treatment options are meant for difference in the patients expectations and number of lost teeth. These treatment options are tooth supported fixed partial dentures, implant supported fixed partial dentures, tooth supported RPDs, complete dentures and implant supports complete dentures.<sup>32</sup>When the demographic data were analysed then it was found that the findings observed in frequency of brushing were statistically significant where it was found that most of the patients using implant supported denture were found to brush 2-3 times a day. The results were not accordance with the study carried out by other authors. This is because change in the study population.<sup>33-35</sup>

When the level of education was analysed then also it was found that findings were statistically significant. It was observed that most educated patients were found to use implant supported fixed partial denture in greater numbers. A new index has been introduced to inquire about the prognosis of prosthodontic treatment modalities. This index is termed as OHIP-14 index ( Oral Health Impact Profile-14). This index is the most accepted index for analysing the quality of life affected by prosthodontic appliances. This is because its reliable in nature and it has been translated in several languages. This index is the most accepted parameter for analysing the impact of several variety of prosthodontic appliances including the prosthodontic appliances provided to the patients after treatment of oral and maxillofacial cancer.<sup>36</sup> This is whythis index was used in this study to evaluate the quality of life associated with oral health in patients using prosthodontic appliances.

#### CONCLUSION

It was concluded from the current study that the maintainence of hygiene of the prosthetic devices and frequency of cleaning of the dentures was more during this pandemic. The incidence of functional limitation was more during pandemic and it was greatest in patients using implant retained removable dentures. It was also observed that patients were benefitted from the knowledge they gained from authentic literature sources in concern with adequate cleaning of prosthodontic appliances.

ISSN:0975-3583,0976-2833

VOL11,ISSUE 04, 2020

#### REFERENCES

- 1. Swelem AA, Gurevich KG, Fabrikant EG, Hassan MH, Aqou S. Oral healthrelated quality of life in partially edentulous patients treated with removable, fixed, fixed-removable, and implant-supported prostheses. Int J Prosthodont 2014;27:338-47.
- Montero J, Castillo-Oyagüe R, Lynch CD, Albaladejo A, Castaño A. Selfperceived changes in oral healthrelated quality of life after receiving different types of conventional prosthetic treatments: a cohort followup study. J Dent 2013;41:493-503.
- 3. Ali Z, Baker SR, Shahrbaf S, Martin N, Vettore MV. Oral health-related quality of life after prosthodontic treatment for patients with partial edentulism: A systematic review and meta-analysis. J Prosthet Dent 2019;121:59-68.
- 4. Ring L, Hofer S, Heuston F, Harris D, O'Boyle CA. Response shift masks the treatment impact on patient reported outcomes (pros): the example of individual quality of life in edentulous patients. Health QualLifeOutcomes 2005;3:1-8.
- 5. John MT, Slade GD, Szentpetery A, Setz JM. Oral health related quality oflife in patients treated with fixed, removable, and complete dentures 1 month and 6e12 months after treatment. Int J Prosthodont 2004;17:503-11.
- 6. Nogawa T, Takayama Y, Ishida K, Yokoyama A. Comparison of treatment outcomes in partially edentulous patients with implant-supported fixed prostheses and removable partial dentures. Int J Oral Maxillofac Implants 2016;31:1376-83.
- KutkutA, Bertoli E, Frazer R, Pinto-Sinai G, Hidalgo RF, Studts J. A systematic review of studies comparing conventional complete denture and implant retained overdenture. J Prosthodont Res 2018;62:1-9.
- 8. Yamaga E, Sato Y, Minakuchi S. A structural equation model relating oral condition, denture quality, chewing ability, satisfaction, and oral health-related quality of life in complete denture wearers. J Dent 2013;41:710-7.
- 9. Assunção WG, Zardo GG, Delben JA, Barão VAR. Comparing the efficacy of mandibular implantretained overdentures and conventional dentures among elderly edentulous patients: satisfaction and quality of life. Gerodontology 2007;24:235-8.
- 10. Sharka R, Abed H, Hector M. Oral health-related quality of life and satisfaction of edentulous patients using conventional complete dentures and implant-retained overdentures: An umbrella systematic review. Gerodontology 2019;36:195-204.
- 11. Geckili O, Bilhan H, Mumcu E, Dayan C, Yabul A, Tuncer N. Comparison of patient satisfaction, quality of life, and bite force between elderly edentulous patients wearing mandibular two implant-supported overdentures and conventional complete dentures after 4 years. Spec Care Dent 2012;32: 136-41.
- 12. Kimura A, Arakawa H, Noda K, Yamazaki S, Hara ES, Mino T, et al. Response shift in oral health-related quality of life measurement in patients with partial edentulism. J Oral Rehabil 2012;39:44-54.
- 13. Grossmann AC, Hassel AJ, Schilling O, Lehmann F, Koob A, Rammelsberg P. Treatment with double crown-retained removable partial dentures and oral health-related quality of life in middle- and high-aged patients. Int J Prosthodont 2007;20:576-8.
- 14. Dholam KP, Dugad JA, Sadashiva KM. Impact of oral rehabilitation on patients with head and neck cancer: A study using the Liverpool oral rehabilitation questionnaire and the oral health impact profile-14. J Prosthet Dent 2017;117:559-62.
- 15. Zhong BL, Luo W, Li HM, Zhang Q-Q, Liu X-G, Li W-T, et al. Knowledge, attitudes, and practices towards COVID-19 among Chinese residents during the rapid rise period of the COVID-19 outbreak: a quick online crosssectional survey. Int J BiolSci 2020;16:1745-52.
- 16. Chen L, Zhao J, Peng J, LiX, DengX, GengZ, et al. Detection of SARS-CoV-2 in saliva and characterization of oral symptoms in COVID-19 patients. Cell Prolif 2020;53:e12923.
- 17. Del Rio C, Malani PN. COVID-19-new insights on a rapidly changing epidemic. JAMA 2020;323:1339-40.
- 18. Marchini L, Ettinger RL. Covid-19 pandemics and oral healthcare for older aduts. Spec Care Dentist 2020;40:329-31.
- 19. Ornell F, SchuchJB, Sordi AO, Kessler FHP. "Pandemic fear" and COVID-19: mental health burden and strategies. BrazJ Psychiatry 2020;42:232-5.
- 20. Kampf G, Todt D, Pfaender S, Steinmann E. Persistence of coronaviruses on inanimate surfaces and their inactivation with biocidal agents. J Hosp Infect 2020;104:246-51.
- 21. Otter JA, Donskey C, Yezli S, Douthwaite S, Goldenberg SD, Weber DJ. Transmission of SARS and MERS coronaviruses and influenza virus in health care settings: The possible role of dry surface contamination. J HospInfect 2016;92:235-50.

ISSN:0975-3583,0976-2833 VOL11,ISSUE 04, 2020

- Roy D, Tripathy S, Kar SK, Sharma N, Verma SK, Kaushal V. Study of knowledge, attitude, anxiety&perceived mental healthcare need in Indian population duringCOVID-19 pandemic. Asian J Psychiatr 2020;51:102083.
- 23. To KK, Tsang OT, Yip CC, Chan KH, Wu TC, Chan JM, et al. Consistent detection of 2019 novel coronavirus in saliva. Clin Infect Dis 2020;71:841-3.
- 24. Xu H, Zhong L, Deng J, PengJ, Dan H, Zeng X, et al. High expression of ACE2 receptor of 2019-nCoV on the epithelial cells of oral mucosa. Int J Oral Sci 2020;12:8.
- 25. Odeh ND, Babkair H, Abu-Hammad S, Borzangy S, Abu-Hammad A, Abu- Hammad O. COVID-19: Present and future challenges for dental practice. Int J Environ Res Public Health 2020;17:3151.
- 26. Shahid Z, Kalayanamitra R, McClafferty B, Kepko D, Ramgobin D, Patel R, et al. COVID-19 and older adults:what we know. J Am GeriatrSoc 2020;68: 926-9.
- 27. Mills JP, Kaye KS, Mody L. COVID-19 in older adults: clinical, psychosocial, and public health considerations. JCI insight 2020;5:e139292.
- WuZ, McGoogan JM. Characteristics of and important lessons from the coronavirus disease 2019 (COVID-19) outbreak in China: summary of a report of 72 314 cases from the Chinese Center for Disease Control and Prevention. JAMA 2020;323:1239-42.
- 29. Canallatos JE, Hobbs GR, Bryington MS, Dye BD. The effect of implant prosthesis complications on patient satisfaction. J Prosthet Dent 2020;123: 269-76.
- 30. Slade GD. Derivation and validation of a short-form oral health impact profile. Community Dent Oral Epidemiol 1997;25:284-90.
- 31. Bas ol ME, Karaa gaçlıo glu L, Yılmaz B. TürkçeA gızSa glı gıEtkiÖlçe ginin Gelis, tirilmesi-OHIP-14-TR. Turki yeKlinikleri J Dental Sci 2014;20:85-92.
- 32. Van Hecke T. Power study of ANOVA versus Kruskal-Wallis test. J Stat ManagSyst 2013;15:241-7.
- 33. Pires CW, Fraga S, BeckAC, Braun KO, Peres PE. Chemical methods for cleaning conventional dentures: what is the best antimicrobial option? An in vitro study. Oral Health Prev Dent 2017;15:73-7.
- 34. de Sousa Porta SR, de Lucena-Ferreira SC, da Silva WJ, Del BelCury AA. Evaluation of sodium hypochlorite as a denture cleanser: a clinical study. Gerodontology 2015;32:260-6.
- Kurt A, Erkose-Genc G, Uzun M, Sari T, Isik-Ozkol G. The effect of cleaning solutions on a denture base material: elimination of candida albicans and alteration of physical properties. J Prosthodont 2018;27:577-83.
- 36. Procópio ALF, Da Silva RA, Maciel JG, Sugio CYC, Soares S, Urban VM, et al. Antimicrobial and cytotoxic effects of denture base acrylic resin impregnated with cleaning agents after long-term immersion. Toxicol In Vitro 2018;52: 8-13.